NEWSLETTER

AGE 4

SEPTEMBER, OCTOBER

PYP THEME: WHO WE ARE



VOCABULARY

PAGE 2

We discovered who we are physically and mentally. We learned about our body parts and showed our body parts using English. We also talked about our own identities, remembering that each of us is unique.









P.E AND DMB WITH MR. MICHAEL

PAGE IO



PAGE 4

PAGE I



COLORS BODY PARTS

Pink Blue Red Green Orange Yellow Brown Black Eye(s) Nose Mouth Ear Tongue Arm Leg Belly Foot Fingers

SEASONS & WEATHER



Summer Winter Spring Fall Sunny Cloudy Rainy Snowy SONGS

HELLO SONG



PENGUIN NUMBERS SONG



HOW MANY FINGERS SONG





HOW IS THE WEATHER? SONG





HEAD, SHOULDERS, KNEES AND TOES SONG



RAINBOW COLORS SONG



I SEE COLORS EVERYWHERE SONG 1



ENGLISH ACTIVITIES THAT WE ENJOYED WITH MISS DUYGU;

A. STORY O'CLOCK




THE VERY HUNGRY CATERPILLAR




THE RAINBOW FISH



PETE THE CAT: I LOVE MY WHITE SHOES



GOODNIGHT MOON



DEAR ZOO





Rod Campbell

HELLO WORLD!



B. ARTS AND CRAFTS

SUPERHERO MASKS

We talked about the superpowers of some of the heroes and designed our superhero masks to act out.



DESIGNING OUR OWN RAINBOW

After we practiced colors, we used glitter (eva) foam paper to create our own rainbow using different colors.

FIRST WEEK OF KINDERGARTEN CROWN

PAGE

To celebrate the first week of kindergarten and to have fun, we designed our kindergarten crowns and decorated them as we wished.







THE MIXED UP CHAMELEON CRAFT

We read the book "The Mixed-Up Chameleon"and designed mixed-up animals to practice colors, animals and body parts.

POTATO MAN CRAFT

We created our own potato man to learn all about the body parts. We added colorful hair, eyes, and noses as we wished.



"THE RAINBOW FISH" CRAFT



After we read the book named "The Rainbow Fish", we designed unique fish by using paper plates, colorful papers and pencils.

C. INDOOR AND OUTDOOR FUN ACTIVITIES

GAME TIME

We played lots of games while learning and getting familiar with the English language.





HULAHOOP ACTIVITY

We jumped into the hulahoops in different colors and named the colors while jumping.

SHARE THE ICE-CREAM ACTIVITY

We read the book called "Share my Ice-Cream" and shared the toy ice-cream with each other to learn how to collaborate, share and enjoy giving & receiving.






DINOSAUR AT MY DOOR ACTIVITY

We listened to the song named "There is a dinosaur at my door" and match the different colored doors with dinosaurs. We had lots of fun!

COOKING WITH MISS DUYGU



FRUIT SALAD

We picked out some seasonal fruit (apples, grapes, bananas, pears) and cut it into small pieces with bamboo knives. Then, we put the fruits into small cups so that we could mix them all together. According to our wish, we added coconut powder or icing for the topping.

BASIC MUFFINS

We mixed all the ingredients in a bowl and put them in small cup cake paper cups to cook. After we cooked the cupcakes at 180 degrees heated oven for 20 minutes, we ate them.





CHOCOLATE CAKE

We put all the ingredients in a bowl and made sure it's mixed well. When * the cake has cooked and cooled down we sprinkled some powdered sugar on top.

CHILD CENTERED LEARNING WITH MISS ECE

POMPOM ACTIVITY

Students choose colourful pompoms from the box and they put them in the glasses. They repeat the colours.





PLAYDOUGH TIME

Students use playdough on the picture to complete the picture according to the instruction. They created sea animals, pirate ships and treasure.





P.E. AND ENGLISH WITH MR. MICHAEL



PERSONAL AND SOCIAL BEHAVIOR

We tried to highlight the value of physical activity while exhibiting responsible personal and social behaviour that respects self and others.





BODY CONTROL

We increase our body control through workouts and exercises which require us to use our arms and legs simultaneously.

SPORTSMANSHIP

We emphasized the importance of sportsmanship, ensuring our students understand that whether they win or lose they always need to remain respectful.



PAGE IO















PAGUE II

SNAPSHOTS - 2













SNAPSHOTS FROM OUR HALLOWEEN EVENT





